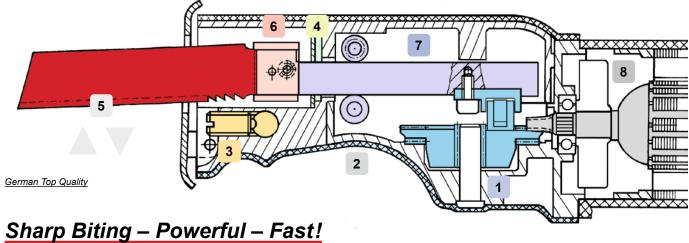
ROLLER'S reciprocating saws

Electric reciprocating saws / cordless reciprocating saws Ø 6", 250 mm



1 NC

Very robust oscillator drive creates simultaneous sawing and orbital stroke. All-round needle-bearing crank drive (ANC) reduces friction, heating and wear. Therefore long life even under extreme load.

2

4

Powerful saw feed when sawing free hand due to ergonomically designed housing handle and non-slip, heat-insulated, soft grip protective sheath.



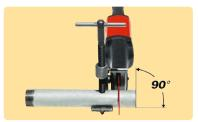
Guide holder with 5-fold force transmitting leverage for 400 % more sawing power for fast, effortless, right-angled sawing. Applicable everywhere on site, without a vice. Easy and safe to operate. Ideal for assembly and disassembly. Easy and safe to operate. Ideal for assembly and disassembly.

Gear protected against water and dust by special, high-sliding silicone seal.

5

Aggressive orbital stroke for fast, powerful saw feed, excellent chip discharge and long life of saw blades. Fixed setting, precision needle bearing for continuously powerful sawing performance. Specially developed for extreme loads, e.g. for sawing steel pipe.









Universal saw blade holder. All saw blades - with one-sided and two-sided hinge can be clamped without changing or without moving the saw blade pressure piece.



Stable, right-angled, solid lifting rod of special steel, precision needle bearing, guide all

sides for straight, torsion-free cutting. Especially under extreme load, e.g. when using

a force-transmitting guide holder.






8

7

Proven, powerful drive motors 230 V, 110 V or 21.6 V with large power reserves and very high efficiency.

ROLLER'S reciprocating saws

Legend



27